# **SW1 Switch Manual**

Version 1.0

### **Specifications**

Operation Current Rating: 10A at 240 or 120V AC

Number of Contact: 2 Normally Open

Illumination Type: LED

Illumination color: Red, Blue or Green Illumination Voltage: 240 or 120VAC

Mounting Cutout: 22.5 mm (7/8 Inch) In Diameter Length Behind the Mounting Panel: 70 mm (2.75")

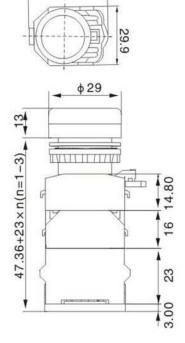
#### **Features**

After detaching the head of the switch, mount the head to the panel by screwing the nut tightly. Then reattach the switch body together

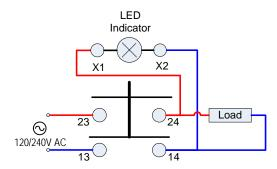


Push the white plate to unlock the head of the switch

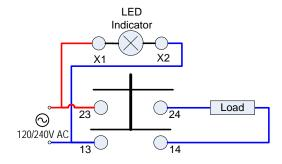
## **Dimensions (mm)**



## **Typical wiring**



The indicator is on when the switch is closed



The indicator is always on

Auber Instruments www.auberins.com 770-569-8420